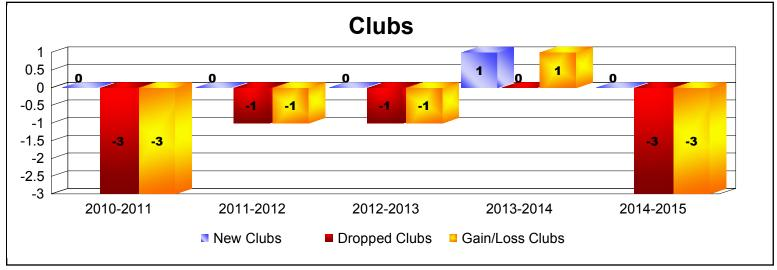
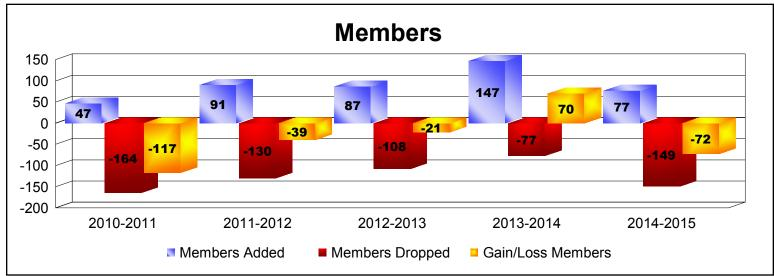
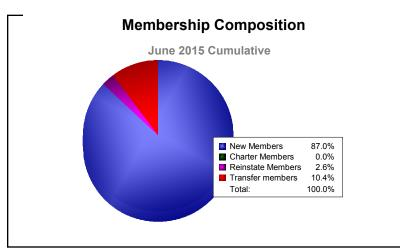
District 40 S

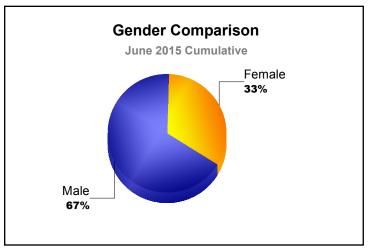
As of June 2015 Cumulative

Year	New Clubs	Dropped Clubs	Gain/ Loss Clubs	New Members	Charter Members	Reinstate Members	Transfer Members	Total Member Added	Total Members Dropped	Gain/ Loss Members
2010-2011	0	-3	-3	41	0	1	5	47	-164	-117
2011-2012	0	-1	-1	71	0	8	12	91	-130	-39
2012-2013	0	-1	-1	74	0	4	9	87	-108	-21
2013-2014	1	0	1	67	65	9	6	147	-77	70
2014-2015	0	-3	-3	67	0	2	8	77	-149	-72
Average	0	-2	-1	64	13	5	8	90	-126	-36









MBR0065 Page 1 of 1 7/23/2015 9:12:23AM